



OKLAHOMA HORSE RACING COMMISSION AUDIT REPORT OF GAMING OPERATIONS WILL ROGERS DOWNS AND REMINGTON PARK

Contract Audit

September 2022

Cindy Byrd, CPA
State Auditor & Inspector

OKLAHOMA HORSE RACING COMMISSION AUDIT REPORT OF GAMING OPERATIONS WILL ROGERS DOWNS AND REMINGTON PARK SEPTEMBER 2022



Cindy Byrd, CPA | State Auditor & Inspector

2300 N. Lincoln Blvd., Room 123, Oklahoma City, OK 73105 | 405.521.3495 | www.sai.ok.gov

October 11, 2022

TO THE MEMBERS OF THE OKLAHOMA HORSE RACING COMMISSION

Transmitted herewith is the Audit Report of Gaming Operations for Will Rogers Downs and Remington Park for the month of September 2022. The report is the result of our monitoring and data accumulation in accordance with the State Auditor and Inspector's contract with the Oklahoma Horse Racing Commission (OHRC) and Title 3A of the Oklahoma Statutes for Gaming.

The goal of the State Auditor and Inspector is to promote accountability and fiscal integrity in state and local government. Maintaining our independence as we provide this service to the taxpayers of Oklahoma is of utmost importance.

We wish to take this opportunity to express our appreciation for the assistance and cooperation extended to our Office during our engagement.

Sincerely,

CINDY BYRD, CPA

OKLAHOMA STATE AUDITOR & INSPECTOR

TABLE OF CONTENTS

	PAGE
STATE AUDITOR AND INSPECTOR LETTER	4
TOTAL GAMING REVENUE	5
COMPARISON OF PRIOR MONTH AND PRIOR YEAR	6
YEAR TO DATE GAMING TOTALS	7
WILL ROGERS DOWNS REVENUE	8
REMINGTON PARK REVENUE	9
PRIOR TWELVE MONTH GRAPH	10



Cindy Byrd, CPA | State Auditor & Inspector

2300 N. Lincoln Blvd., Room 123, Oklahoma City, OK 73105 | 405.521.3495 | www.sai.ok.gov

TO THE MEMBERS OF THE OKLAHOMA HORSE RACING COMMISSION

We performed an audit in accordance with the OHRC Gaming Contract and Title 3A of the Oklahoma Statutes for Gaming. The information presented in this report is derived from gaming data obtained from the gaming vendors and licensees located at Will Rogers Downs and Remington Park for the month of September 2022.

Because our procedures do not constitute an audit conducted in accordance with generally accepted auditing standards, we do not express such an opinion on the information. This report relates only to this information and does not extend to any financial statements of the racetracks or racinos.

In planning and performing these procedures, we considered the internal control structure of the gaming departments; however, our procedures were substantially less in scope than the procedures we would have applied if we had been engaged to express an opinion on the internal controls. Accordingly, we do not express an opinion on their internal control structure.

Sincerely,

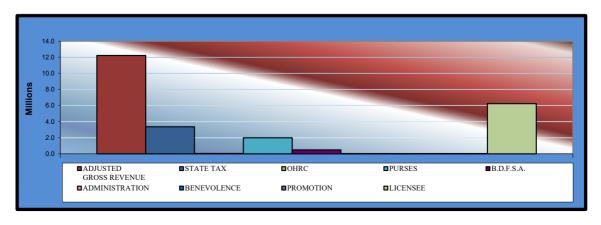
CINDY BYRD, CPA

OKLAHOMA STATE AUDITOR & INSPECTOR

October 11, 2022

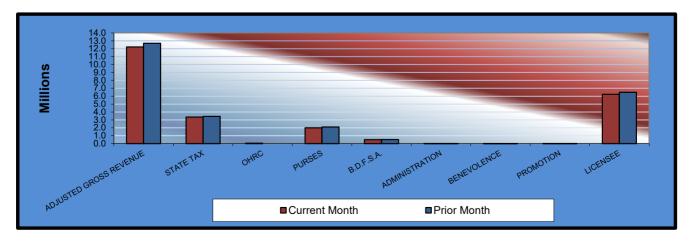
Gaming at Oklahoma Horse Racing Tracks Will Rogers Downs and Remington Park Total Gaming Revenue September 2022

	TOTAL	WILL ROGERS DOWNS	REMINGTON PARK
Gaming Days This Month	60	30	30
Adjusted Gross Revenue	\$12,224,291.40	\$1,526,886.59	\$10,697,404.81
State Tax			
General Revenue Fund	403,429.21	18,322.64	385,106.57
Education Reform	2,958,480.89	134,366.02	2,824,114.87
Oklahoma Horse Racing Commission	61,121.46	7,634.44	53,487.02
Purse Fund			
<u>Purses</u>			
Thoroughbred	1,047,975.05	197,598.22	850,376.83
Quarterhorse	851,170.52	180,904.57	670,265.95
Paint & Appaloosa	101,969.10	20,100.52	81,868.58
Breeding Development Fund			
Special Account			
Thoroughbred	203,430.74	23,848.06	179,582.68
Quarterhorse	275,094.67	18,397.07	256,697.60
Paint & Appaloosa	23,171.49	2,044.12	21,127.37
<u>Administration</u>			
Thoroughbred	12,834.93	2,271.24	10,563.69
Quarterhorse	11,551.44	2,044.12	9,507.32
Paint & Appaloosa	1,283.49	227.12	1,056.37
<u>Benevolence</u>			
Thoroughbred	6,417.46	1,135.62	5,281.84
Quarterhorse	5,775.72	1,022.06	4,753.66
Paint & Appaloosa	641.74	113.56	528.18
<u>Promotions</u>			
Thoroughbred	12,834.93	2,271.24	10,563.69
Quarterhorse	11,551.44	2,044.12	9,507.32
Paint & Appaloosa	1,283.49	227.12	1,056.37
Licensee	\$6,234,273.63	\$912,314.73	\$5,321,958.90



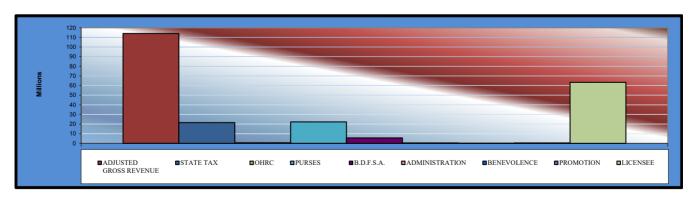
Gaming at Oklahoma Horse Racing Tracks Will Rogers Downs and Remington Park Comparison of Prior Month and Prior Year September 2022

	TOTAL	PRIOR MONTH	% CHANGE	September 2021	% CHANGE
Gaming Days	60	62	-3.23%	60	0.00%
Adjusted Gross Revenue	\$12,224,291.40	\$12,686,235.15	-3.64%	\$12,558,776.04	-2.66%
State Tax					
General Revenue Fund	403,429.21	413,569.75	-2.45%	403,900.48	-0.12%
Education Reform	2,958,480.89	3,032,844.84	-2.45%	2,961,936.89	-0.12%
Oklahoma Horse Racing					
Commission	61,121.46	63,431.18	-3.64%	62,793.88	-2.66%
Purse Fund					
<u>Purses</u>					
Thoroughbred	1,047,975.05	1,098,194.38	-4.57%	1,098,629.84	-4.61%
Quarterhorse	851,170.52	895,208.51	-4.92%	899,039.81	-5.32%
Paint & Appaloosa	101,969.10	106,994.60	-4.70%	107,185.86	-4.87%
Breeding Development Fund					
Special Account					
Thoroughbred	203,430.74	210,869.60	-3.53%	208,482.46	-2.42%
Quarterhorse	275,094.67	282,949.06	-2.78%	277,361.27	-0.82%
Paint & Appaloosa	23,171.49	23,911.80	-3.10%	23,525.37	-1.50%
<u>Administration</u>					
Thoroughbred	12,834.93	13,426.29	-4.40%	13,406.28	-4.26%
Quarterhorse	11,551.44	12,083.67	-4.40%	12,065.65	-4.26%
Paint & Appaloosa	1,283.49	1,342.63	-4.40%	1,340.63	-4.26%
<u>Benevolence</u>					
Thoroughbred	6,417.46	6,713.15	-4.40%	6,703.13	-4.26%
Quarterhorse	5,775.72	6,041.83	-4.40%	6,032.82	-4.26%
Paint & Appaloosa	641.74	671.31	-4.40%	670.31	-4.26%
<u>Promotions</u>					
Thoroughbred	12,834.93	13,426.29	-4.40%	13,406.28	-4.26%
Quarterhorse	11,551.44	12,083.67	-4.40%	12,065.65	-4.26%
Paint & Appaloosa	1,283.49	1,342.63	-4.40%	1,340.63	-4.26%
Licensee	\$6,234,273.63	\$6,491,129.96	-3.96%	\$6,448,888.80	-3.33%



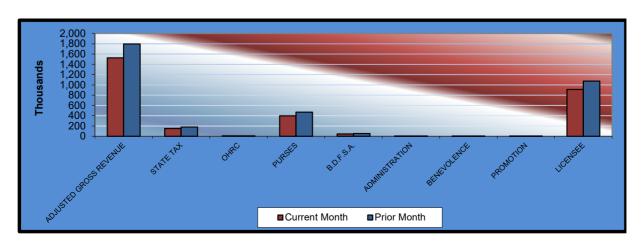
Gaming at Oklahoma Horse Racing Tracks Will Rogers Downs and Remington Park Year to Date Gaming Totals Comparison September 2022

	WILL ROGERS	REMINGTON	2022	2021	%
	DOWNS	PARK	TOTAL	TOTAL	70 CHANGE
Gaming Days This Year	273	273	546	548	-0.36%
Adjusted Gross Revenue	<u>\$16,166,205.72</u>	\$97,852,974.81	<u>\$114,019,180.53</u>	\$108,490,699.08	5.10%
State Tax					
General Revenue Fund	193,994.46	2,382,707.07	2,576,701.53	2,365,011.71	8.95%
Education Reform	1,422,626.10	17,473,185.34	18,895,811.44	17,343,419.31	8.95%
Oklahoma Horse Racing Commission	80,831.04	489,264.86	570,095.90	542,453.48	5.10%
Purse Fund					
<u>Purses</u>					
Thoroughbred	1,874,574.32	9,791,199.93	11,665,774.25	11,389,424.06	2.43%
Quarterhorse	1,716,205.10	7,717,411.59	9,433,616.69	9,116,708.00	3.48%
Paint & Appaloosa	190,689.46	942,631.09	1,133,320.55	1,093,922.04	3.60%
Breeding Development Fund					
Special Account					
Thoroughbred	226,241.72	2,067,706.81	2,293,948.53	2,063,773.38	11.15%
Quarterhorse	174,529.33	2,955,604.45	3,130,133.78	2,991,169.67	4.65%
Paint & Appaloosa	19,392.15	243,259.62	262,651.77	251,397.64	4.48%
<u>Administration</u>					
Thoroughbred	21,546.83	121,629.81	143,176.64	137,981.52	3.77%
Quarterhorse	19,392.15	109,466.85	128,859.00	124,183.37	3.77%
Paint & Appaloosa	2,154.68	12,162.98	14,317.66	13,798.17	3.76%
Benevolence					
Thoroughbred	10,773.41	60,814.91	71,588.32	68,990.77	3.77%
Quarterhorse	9,696.08	54,733.41	64,429.49	62,091.69	3.77%
Paint & Appaloosa	1,077.34	6,081.48	7,158.82	6,899.07	3.77%
<u>Promotions</u>					
Thoroughbred	21,546.83	121,629.81	143,176.64	137,981.52	3.77%
Quarterhorse	19,392.15	109,466.85	128,859.00	124,183.37	3.77%
Paint & Appaloosa	2,154.68	12,162.98	14,317.66	13,798.17	3.76%
Licensee	\$10,159,387.89	\$53,181,854.97	\$63,341,242.86	\$60,643,512.14	4.45%



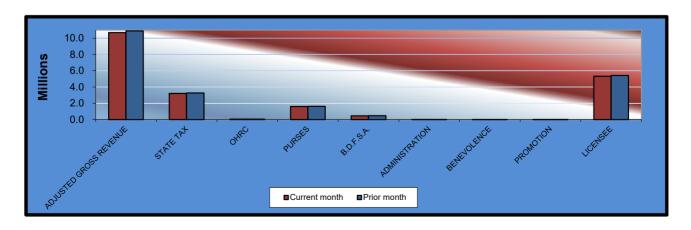
Gaming at Oklahoma Horse Racing Tracks Will Rogers Downs and Remington Park Will Rogers Downs Revenue September 2022

Will Rogers Downs	CURRENT MONTH	PRIOR MONTH	% CHANGE	September <u>2021</u>	% CHANGE
Gaming Days	30	31	-3.23%	30	0.00%
Adjusted Gross Revenue	\$1,526,886.59	\$1,797,279.79	-15.04%	\$2,008,977.14	-24.00%
State Tax					
General Revenue Fund	18,322.64	21,567.36	-15.04%	24,107.72	-24.00%
Education Reform	134,366.02	158,160.62	-15.04%	176,789.98	-24.00%
Oklahoma Horse Racing					
Commission	7,634.44	8,986.40	-15.04%	10,044.88	-24.00%
Purse Fund					
Purses					
Thoroughbred	197,598.22	232,590.48	-15.04%	259,986.77	-24.00%
Quarterhorse	180,904.57	212,940.59	-15.04%	238,022.37	-24.00%
Paint & Appaloosa	20,100.52	23,660.06	-15.04%	26,446.93	-24.00%
Breeding Development Fund					
Special Account					
Thoroughbred	23,848.06	28,071.26	-15.04%	31,377.71	-24.00%
Quarterhorse	18,397.07	21,654.97	-15.04%	24,205.66	-24.00%
Paint & Appaloosa	2,044.12	2,406.11	-15.04%	2,689.52	-24.00%
<u>Administration</u>					
Thoroughbred	2,271.24	2,673.45	-15.04%	2,988.35	-24.00%
Quarterhorse	2,044.12	2,406.11	-15.04%	2,689.52	-24.00%
Paint & Appaloosa	227.12	267.35	-15.05%	298.84	-24.00%
<u>Benevolence</u>					
Thoroughbred	1,135.62	1,336.73	-15.04%	1,494.17	-24.00%
Quarterhorse	1,022.06	1,203.05	-15.04%	1,344.75	-24.00%
Paint & Appaloosa	113.56	133.67	-15.04%	149.41	-23.99%
<u>Promotions</u>					
Thoroughbred	2,271.24	2,673.45	-15.04%	2,988.35	-24.00%
Quarterhorse	2,044.12	2,406.11	-15.04%	2,689.52	-24.00%
Paint & Appaloosa	227.12	267.35	-15.05%	298.84	-24.00%
Licensee	\$912,314.73	\$1,073,874.67	-15.04%	\$1,200,363.85	-24.00%



Gaming at Oklahoma Horse Racing Tracks Will Rogers Downs and Remington Park Remington Park Revenue September 2022

Remington Park	CURRENT	PRIOR	%	September	%
Coming Dave	<u>MONTH</u> 30	<u>MONTH</u> 31	<u>CHANGE</u> -3.23%	2021 30	<u>CHANGE</u> 0.00%
Gaming Days	30	31	-3.23%	30	0.00%
Adjusted Gross Revenue	\$10,697,404.81	10,888,955.36	-1.76%	\$10,549,798.90	1.40%
State Tax					
General Revenue Fund	385,106.57	392,002.39	-1.76%	379,792.76	1.40%
Education Reform	2,824,114.87	2,874,684.22	-1.76%	2,785,146.91	1.40%
Education Neionn	2,024,114.07	2,074,004.22	-1.7070	2,700,140.91	1.4070
Oklahoma Horse Racing					
Commission	53,487.02	54,444.78	-1.76%	52,749.00	1.40%
Book Sound					
Purse Fund					
<u>Purses</u> Thoroughbred	850,376.83	865,603.90	-1.76%	838,643.07	1.40%
Quarterhorse	670,265.95	682,267.92	-1.76%	661,017.44	1.40%
Paint & Appaloosa	81,868.58	83,334.54	-1.76% -1.76%	80,738.93	1.40%
Breeding Development Fund	01,000.30	00,004.04	-1.7070	00,730.93	1.40 /0
Special Account					
Thoroughbred	179,582.68	182,798.34	-1.76%	177,104.75	1.40%
Quarterhorse	256,697.60	261,294.09	-1.76%	253,155.61	1.40%
Paint & Appaloosa	21,127.37	21,505.69	-1.76%	20,835.85	1.40%
Administration	21,127.07	21,000.00	-1.7070	20,000.00	1.4070
Thoroughbred	10.563.69	10,752.84	-1.76%	10,417.93	1.40%
Quarterhorse	9.507.32	9.677.56	-1.76%	9.376.13	1.40%
Paint & Appaloosa	1,056.37	1,075.28	-1.76%	1,041.79	1.40%
Benevolence	1,000.01	1,010.20	1.1070	1,011.10	1.1070
Thoroughbred	5,281.84	5,376.42	-1.76%	5,208.96	1.40%
Quarterhorse	4,753.66	4,838.78	-1.76%	4,688.07	1.40%
Paint & Appaloosa	528.18	537.64	-1.76%	520.90	1.40%
Promotions					
Thoroughbred	10,563.69	10,752.84	-1.76%	10,417.93	1.40%
Quarterhorse	9,507.32	9,677.56	-1.76%	9,376.13	1.40%
Paint & Appaloosa	1,056.37	1,075.28	-1.76%	1,041.79	1.40%
Licensee	\$5,321,958.90	\$5,417,255.29	-1.76%	\$5,248,524.95	1.40%



Gaming at Oklahoma Horse Racing Tracks Will Rogers Downs and Remington Park Prior Twelve Month Graph September 2022

